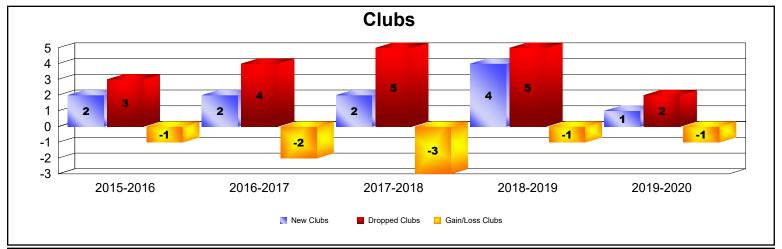
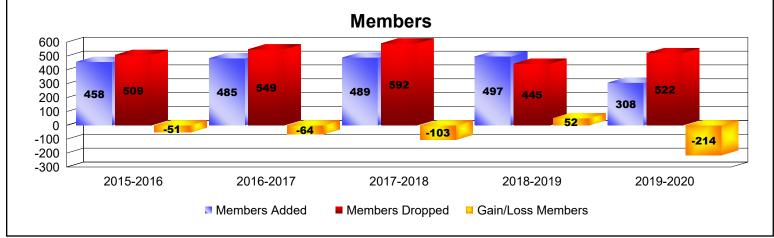
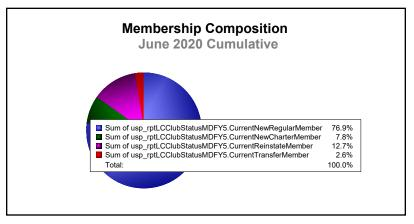
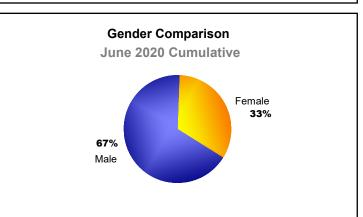
Multiple District U

Year	New Clubs	Dropped Clubs	Gain/ Loss Clubs	New Members	Charter Members	Reinstate Members	Transfer Members	Total Member Added	Total Members Dropped	Gain/ Loss Members
2015-2016	2	3	-1	322	82	36	18	458	509	-51
2016-2017	2	4	-2	382	63	19	21	485	549	-64
2017-2018	2	5	-3	385	47	46	11	489	592	-103
2018-2019	4	5	-1	308	144	18	27	497	445	52
2019-2020	1	2	-1	237	24	39	8	308	522	-214
Average	2	4	-2	327	72	32	17	447	523	-76









MBR0065 Page 1 of 1 9/9/2020 2:55:58AM